

Trust Board

Thursday, 07 July 2022

Report Title:	Annual Organ Donation Committee Reports
Executive/NED Lead:	Dr Martin Mansfield, Deputy Chief Medical Officer
Report author(s):	Dr Martin Mansfield, Deputy Chief Medical Officer
Previously considered by:	Quality and Patient Safety Committee
Approval	Discussion Information Assurance

Executive summary

The attached Organ Donation reports for Colchester and Ipswich hospitals set out the Organ Donation information for ESNEFT. NHS Blood & Transplant continues to report our two acute hospital sites as separate Organ Donation centres, this will be the reporting style for ESNEFT as no changes are planned for reporting centrally.

As indicated in the report last year, Covid had very significantly reduced the rate of organ donation. 2021/22 has been a significantly better year for organ donation.

In 2021/22, from 7 consented donors Colchester Hospital facilitated 2 actual solid organ donors resulting in 9 patients receiving a life-saving or life-changing transplant. In Ipswich 11 consented donors produced 9 proceeding solid organ donors and produced 20 life-saving or life-changing transplants (Data obtained from the UK Transplant Registry).

The Clinical Lead for Organ Donation as Colchester resigned last year (at retirement) and the Trust has successfully recruited to the position; Dr Patricia Figgis (CCU consultant) to the role and welcome newly appointed Specialist Nurse for Organ Donation (SNOD) Sinead Benefer to ESNEFT (based at Ipswich).

Plans are being developed for activities to advertise Organ Donation Week (ODW) towards in September 2022. Last year the lifts in Garrett Anderson Centre were "wrapped" with an Organ Donation advertisement. Colchester has lift wraps installed already. In Colchester ODW the priority is to unveil the Organ & Tissue Donation Memorial tree /plaque with donor families and ESNEFT staff attending (this was postponed from 2021 due to Covid).

Work is ongoing at Ipswich to erect a piece of art work (Glass Heart) to commemorate all those donors who provided organs and as a memorial for families (to be situated outside the intensive care unit). There is already a memorial mosaic art-work in-situ at Colchester installed 2017 (photograph below).

In 2021 the Organ Donation Committee agreed the funding of equipment to help furnish the new Critical Care resources room and also main theatres staff coffee and kitchen area.

Action Required of Quality Patient Safety

Information paper

Link to Strategic Objectives (SO)		
SO1	Improve quality and patient outcomes	
SO2	Provide better value for money	•
SO3	Sustain and improve access to services that meet the needs of the population	
SO4	Deliver a sustainable, skilled workforce	

Risk Implications for the Trust (including any clinical and financial consequences)	There is a reputational risk to ESNEFT if we don't not take full part in the Organ Donation systems expected of us					
Trust Risk Appetite	Quality: The board is cautious when it comes to quality and places the principle of "no harm" at the heart of the decision. It is prepared to accept some risk if the benefits are justifiable and the potential for mitigation is strong					
Legal and regulatory implications (including links to CQC outcomes, Monitor, inspections, audits, etc)	Non- compliance with National planning guidance and regulatory bodies will have a negative reputational impact					
Financial Implications	Failure to provide effective organ donation services will result in reduced income from donations, although the income is modest and re-used for organ donation activities					
Equality and Diversity	We need to ensure equitable access to organ donation services across all our communities to provide wider benefit to our population					

Actual and Potential Deceased Organ Donation 1 April 2021 - 31 March 2022



Blood and Transplant

Colchester Hospital University NHS Foundation Trust

Taking Organ Transplantation to 2020

In 2021/22, from 5 consented donors the Trust facilitated 2 actual solid organ donors resulting in 9 patients receiving a life-saving or life-changing transplant. Data obtained from the UK Transplant Registry.

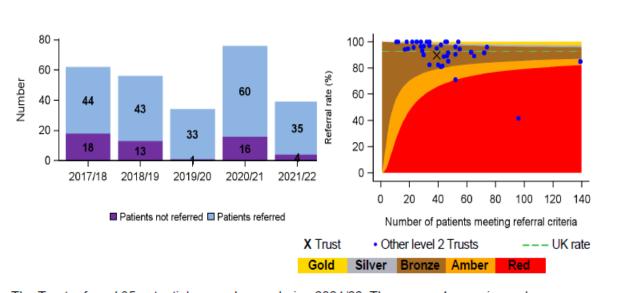
In addition to the 2 proceeding donors there were 3 consented donors that did not proceed.

Best quality of care in organ donation

We acknowledge that the data presented in this section includes the period most significantly impacted by COVID-19 and appreciate that the COVID-19 pandemic affected Trusts/Boards differently across the UK.

Referral of potential deceased organ donors

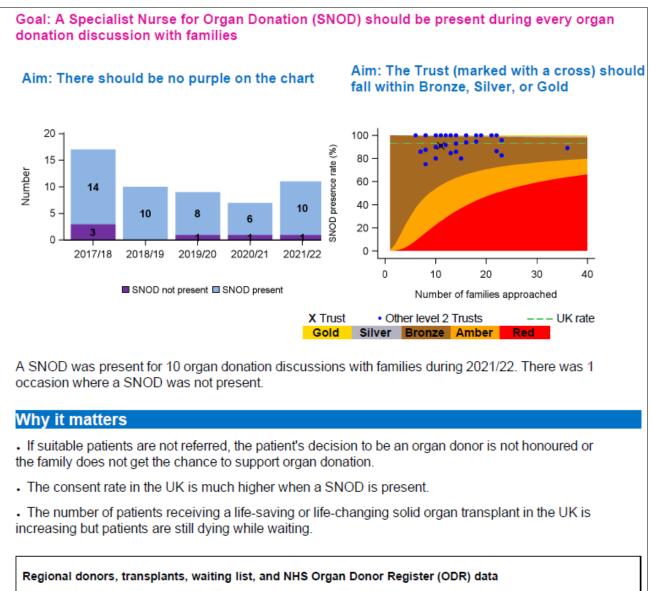
Goal: Every patient who meets the referral criteria should be identified and referred to NHS Blood and Transplant's Organ Donation Service



Aim: There should be no purple on the chart

Aim: The Trust (marked with a cross) should fall within Bronze, Silver, or Gold

The Trust referred 35 potential organ donors during 2021/22. There were 4 occasions where potential organ donors were not referred.



	East Of England*	UK
1 April 2021 - 31 March 2022 Deceased donors Transplants from deceased donors	132 341	1,397 3,410
Deaths on the transplant list As at 31 March 2022 Active transplant list	34	422 6.269
*Regions have been defined as per former Strategic Health Authoritie ** % registered based on population of 6.08 million, based on ONS	2,639,827 (43%)	27,751,289 (43%)

Further information

Further information on potential donors after brain death (DBD) and potential donors after circulatory death (DCD) at the Trust are shown below, including a UK comparison. Data obtained from the Potential Donor Audit (PDA).

Key numbers, rates and comparison with UK data, 1 April 2021 - 31 March 2022

	DBD				DCD			Deceased donors		
	Trust		UK	Т	rust	UK	Т	rust	UK	
Patients meeting organ donation referral criteria1		5	1919		35	5198		39	6767	
Referred to Organ Donation Service		5	1894		31	4700		35	6258	
Referral rate %	G	100%	99%	В	89%	90%	В	90%	92%	
Neurological death tested		5	1530							
Testing rate %	G	100%	80%							
Eligible donors ²		5	1373		15	2972		20	4345	
Family approached		4	1239		7	1445		11	2684	
Family approached and SNOD present		4	1188		6	1306		10	2494	
% of approaches where SNOD present	G	100%	96%	в	86%	90%	в	91%	93%	
Consent ascertained		2	861		3	902		5	1763	
Consent rate %	В	50%	69%	в	43%	62%	в	45%	66%	
- Expressed opt in		1	522		2	550		3	1072	
- Expressed opt in %		100%	95%		50%	90%		60%	92%	
- Deemed Consent		0	260		1	267		1	527	
- Deemed Consent %		N/A	63%		100%	56%		100%	59%	
- Other*		1	78		0	83		1	161	
- Other* %		100%	66%		0%	47%		33%	55%	
Actual donors (PDA data)		2	787		0	602		2	1389	
% of consented donors that became actual donors		100%	91%		0%	67%		40%	79%	
¹ DBD - A patient with suspected neurological death DCD - A patient in whom imminent death is anticipated, ie a patient receiving assisted ventilation, a clinical decision to withdraw treatment has been made and death is anticipated within 4 hours										

² DBD - Death confirmed by neurological tests and no absolute contraindications to solid organ donation

DCD - Imminent death anticipated and treatment withdrawn with no absolute contraindications to solid organ donation

* Includes patients where nation specific deemed criteria are not met and the patient has not expressed a donation decision in accordance with relevant legislation

Note that a patient that meets both the referral criteria for DBD and DCD organ donation is featured in both the DBD and DCD data but will only be counted once in the deceased donors total

Gold Silver Bronze Amber Red

For further information, including definitions, see the latest Potential Donor Audit report at www.odt.nhs.uk/statistics-and-reports/potential-donor-audit/

Actual and Potential Deceased Organ Donation 1 April 2021 - 31 March 2022



Ipswich Hospital NHS Trust

Taking Organ Transplantation to 2020

In 2021/22, from 11 consented donors the Trust facilitated 9 actual solid organ donors resulting in 20 patients receiving a life-saving or life-changing transplant. Data obtained from the UK Transplant Registry.

In addition to the 9 proceeding donors there were 2 consented donors that did not proceed.

Best quality of care in organ donation

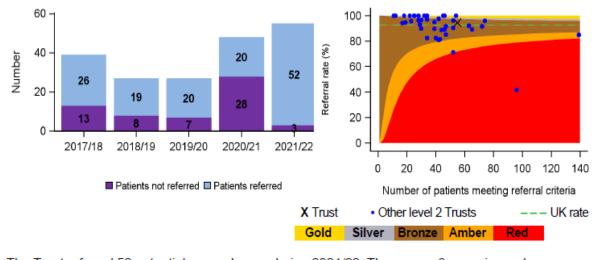
We acknowledge that the data presented in this section includes the period most significantly impacted by COVID-19 and appreciate that the COVID-19 pandemic affected Trusts/Boards differently across the UK.

Referral of potential deceased organ donors

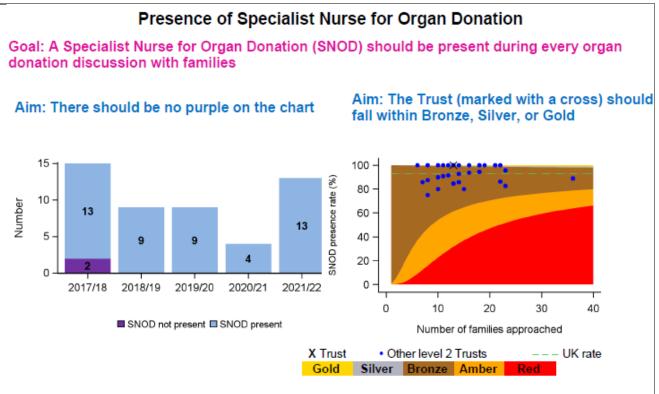
Goal: Every patient who meets the referral criteria should be identified and referred to NHS Blood and Transplant's Organ Donation Service

Aim: There should be no purple on the chart

Aim: The Trust (marked with a cross) should fall within Bronze, Silver, or Gold



The Trust referred 52 potential organ donors during 2021/22. There were 3 occasions where potential organ donors were not referred.



A SNOD was present for 13 organ donation discussions with families during 2021/22. There were no occasions where a SNOD was not present.

Why it matters

• If suitable patients are not referred, the patient's decision to be an organ donor is not honoured or the family does not get the chance to support organ donation.

. The consent rate in the UK is much higher when a SNOD is present.

 The number of patients receiving a life-saving or life-changing solid organ transplant in the UK is increasing but patients are still dying while waiting.

	East Of England*	UK		
1 April 2021 - 31 March 2022				
Deceased donors	132	1,397		
Transplants from deceased donors	341	3,410		
Deaths on the transplant list	34	422		
As at 31 March 2022				
Active transplant list	371	6,269		
Number of NHS ODR opt-in registrations (% registered)**	2,639,827 (43%)	27,751,289 (43%)		

Further information

Further information on potential donors after brain death (DBD) and potential donors after circulatory death (DCD) at the Trust are shown below, including a UK comparison. Data obtained from the Potential Donor Audit (PDA).

Key numbers, rates and comparison with UK data, 1 April 2021 - 31 March 2022

	-	DBD Trust UK			DCD Trust UK			Deceased donors Trust UK		
					rust 50					
Patients meeting organ donation referral criteria1		8	1919			5198		55	676	
Referred to Organ Donation Service	_	8	1894		47	4700		52	625	
Referral rate %	G	100%	99%	В	94%	90%	В	95%	929	
Neurological death tested		5	1530							
Testing rate %	В	63%	80%							
Eligible donors ²		5	1373		14	2972		19	434	
Family approached		5	1239		8	1445		13	268	
Family approached and SNOD present		5	1188		8	1306		13	24	
% of approaches where SNOD present	G	100%	96%	G	100%	90%	G	100%	93	
Consent ascertained		3	861		8	902		11	17	
Consent rate %	В	60%	69%	G	100%	62%	В	85%	66	
Expressed opt in		2	522		4	550		6	10	
Expressed opt in %		100%	95%		100%	90%		100%	92	
Deemed Consent		0	260		4	267		4	- 52	
Deemed Consent %		0%	63%		100%	56%		67%	-59	
Other*		1	78		0	83		1	16	
Other* %		100%	66%		N/A	47%		100%	55	
Actual donors (PDA data)		2	787		7	602		9	13	
% of consented donors that became actual donors		67%	91%		88%	67%		82%	79	

DCD - A patient in whom imminent death is anticipated, ie a patient receiving assisted ventilation, a clinical decision to withdraw treatment has been made and death is anticipated within 4 hours

² DBD - Death confirmed by neurological tests and no absolute contraindications to solid organ donation

DCD - Imminent death anticipated and treatment withdrawn with no absolute contraindications to solid organ donation

* Includes patients where nation specific deemed criteria are not met and the patient has not expressed a donation decision in accordance with relevant legislation

Note that a patient that meets both the referral criteria for DBD and DCD organ donation is featured in both the DBD and DCD data but will only be counted once in the deceased donors total

Gold Silver Bronze Amber Red

For further information, including definitions, see the latest Potential Donor Audit report at www.odt.nhs.uk/statistics-and-reports/potential-donor-audit/

Colchester memorial mosaic artwork

